#### **PERFORMANCE OF ANALYSIS ON IEEE 802.15(MAC)**

By

Jannatul Ferdous Akhi (ID: 2010-1-55-003) And Mohammad Ashraful Hasan.

(ID: 2010-1-55-017)

Submitted to the

Department of Electronics& Communications Engineering, Faculty of Science and

Engineering

East West University

In partial fulfillment of the requirements for the degree of Bachelor of Science in

Electronics

&Communications Engineering

(B.Sc. in ECE)

Summer, 2014

Approved By

Department Chairperson 28914

Academic Advisors

M. Ruhul Amin, PhD.

&

Dr. Imdadul Islam

Dr. Gurudas Mandal

#### Approval

The thesis title "analytical performance of IEEE802.15 (MAC)" submitted by Jannatul Ferdous Akhi [2010-1-55-003] and Mohammad Ashraful Hasan [2010-1-55-017] in the semester of summer, 2014 is approved satisfactory in partial fulfillment of the requirements for the requirements for the degree of Bachelor of Science in Electrical and Communication Engineering.

ŋ

M. Ruhul Amin, PhD.

Professor of department of Electronics and Communication Engineering

East West university

Dr. Imdadul Haque

Adjunct Faculty, Department of Electrical and Communication Engineering

East West University, Dhaka, Bangladesh

#### **Declaration**

We, hereby certify that our thesis work solely to be our own scholarly work. To the best of our knowledge, it has not been shared from any source without the due acknowledgement and permission. It is being submitted in partial fulfillment of requirements for the degree of Bachelor of Science in Electrical and Communication Engineering. It has been submitted before any degree or examination of any other university.

**JannatulFerdousAkhi** 

صل

Mohammad AshrafulHasan

Summer Semester

July' 2014

## Abstract

In this project we deal with the detail analytical model of traffic of CSMA/CA based network. Here we consider mean service time and throughput of the network using statistical model of binary exponential back off algorithm and two dimensional Markov chain. Finally we plot throughput, failure probability & mean frame service time traffic parameters against number of nodes and got the results consistence with theoretical model.

#### Acknowledgment

It is with immense gratitude that we acknowledge the help of our supervisor, M.Ruhul Amin, PhD. Professor of department of Electronics and Communication Engineering, East West University &Dr.Imdadul Islam, Professor (Adjunct) of Department of Electronics and Communication Engineering, East West University. Without his guidance, encouragement and support this thesis would have remained a dream. We consider it an honor to work with him. We also indebted to our parents, other professors of the department, and friends for their support and encouragements. Finally thanks to almighty who gave us the patience to finish the task successfully.

#### **Table of Content**

	Page Number
Abstract	03
Acknowledgement	04
Table of contents	05
Chapter-1: Introduction	06-07
Chapter-2:System Model	07-16
Chapter-3: Results	17-24
Chapyer-4:Conclusion	25-26
References	

# Chapter-1

The wireless networks such as IEEE 802.15, use carrier-sense multiple access with collision avoidance (CSMA/CA) protocol which depends on a distributed backoff mechanism for efficient use of the shared channel. The medium access control (MAC) protocol plays a critical role To determine the capacity of a wireless network the medium access control (MAC) protocol plays a vital role. the main wireless MAC solution adopts the family of carrier sense multiple access with collision avoidance (CSMA/CA) protocols . Different flavors of CSMA/CA protocols are extensively applied in personal area networks (WPANs), e.g., the IEEE 802.15.4 [1];

The seminal work of Bianchi [4] injected a strong impetus to the Markov chain based MAC modeling. In principle, the Markov modeling could be applied to any CSMA/CA protocol,

with either saturated traffic[4], [15], [16] or unsaturated bursty traffic [17]..

# Chapter-2

# SYSTEM MODEL

ê

#### Node-state model:

P(SN)is denoted as the event probability of SN where SN is the event that a node can detect the carrier or medium.(s=i) means the event that implies the node is in backoff stage i  $\epsilon$  (0,.....,M). the probability of the event that the node is in backoff stage is P(s=i) is considering M as the maximum backoff stage. The conditional probability is ,

P(s=i, SN)=P(s=i|SN).P(SN)

=P(SN|s=i).P(s=i).....(1)

By solving we get =>

 $P(SN) \cdot \frac{P(s=i|SN)}{P(SN|s=i)} = P(s=i) = P(s=i)....(2)$ 

As we know backoff stage i  $\in$  (0,....,M),

So, considering the range of i we can say,

 $P(SN) = \sum_{i=0}^{M} \frac{P(s=i)|SN}{P(SN|s=i)} = \sum_{i=0}^{M} P(s=i) = 1.....(3)$ 

The probability of the considering node is sensing the carrier can be shown as,

 $\sigma = P(SN) = 1/\sum_{i=0}^{M} \frac{P(s=i|SN)}{P(SN|s=i)}$ (4)

To show that the node is currently sensing the channel is in backoff stage i, the conditional probability is considered as P(s=i|SN). The failure probability  $\phi$  corresponds to the event that if the channel is found busy in first CCA or in second CCA (if first CCA goes idle).

So, the conditional states can be displayed with simple Markov chain which follows transition probabilities,

P(s(k+1)=i|s(k)=i-1=φ, i=1,....,M

Р(s(k+1)=0|s(k)=i=1-ф, i=0,....,М

P(s(k+1)=0|s(k)=M=1, i=M

.....(5)

With the given finite sensing attempt limit M,equation (5) can be solved to obtain the steady –state probability of the tagged sensing node's being in backoff stage i,

 $P(s=i|SN) = \frac{(1-\phi)\emptyset^{i}}{1-\emptyset^{M+1}}....(6)$ 

A node in backoff stage i spoils time in three ways=>

- When the node comes in backoff stage, it has to wait for some while. The duration of this waiting time is E[b<sub>i</sub>] time slots.
- \* After that time the node starts to sense the carrier.Let, the maximum sensing time is  $T_c$ .If two time slots is found idle between the interval  $[0,T_c]$  interval; it will start to transmit. And if the node doesn't get idle time slots, it will go to( i+1) backoffstage.The average value of carrier sensing duration  $[0,T_c]$  of the node is  $\overline{n_{\sigma}}$ .
- When two time slots are found idle, the node sends a frame. Let, the length of the frame is L time slots.

So, Average duration =  $(0.\phi)+L(1-\phi)=L(1-\phi)$ 

Where  $\phi$ =probability of failure & (1- $\phi$ )=probability of success.

Total spending time= $E[b_i] + \overline{n_{\sigma}} + L(1-\phi) = T_{Expanded}$ 

When the node is in stage i, the probability of sensing the carrier,

= P(SN|s=i)

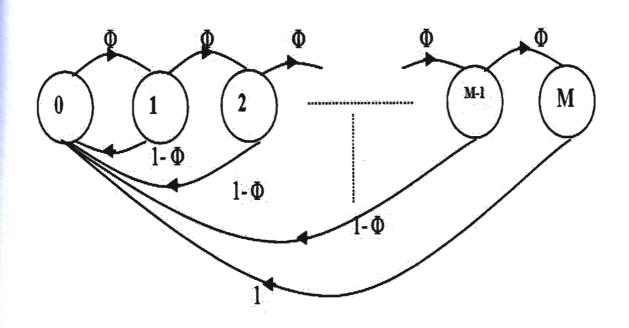
 $=1/E[b_i]+\overline{n_{\sigma}}+L(1-\phi)$ 

=1/T<sub>Expanded</sub>......(7)

Now taking eq.(4),(6) & (7) together ; we get,

 $\sigma = \frac{1 - \phi^{M+1}}{(1 - \phi) \sum_{i=0}^{M} \phi^{i}(E[bi] + \overline{\eta \sigma} + (1 - \phi)L)}$ (8)

## The Markov Chain:



Applying node equation at 1,

 $P_1 \{ \phi + 1 - \phi \} = P_0 \phi = P_1 = P_0 \phi$ 

Applying node equation at 2,

$$P_2\{\phi + 1 - \phi\} = P_1\phi = P_2 = P_1\phi = P_0\phi^2$$

 $P_{M-1}=P_0 \emptyset^{M-1}$ 

 $P_M = P_0 \emptyset^M$ 

For entire sampling space,

P<sub>0</sub>+P<sub>1</sub>+P<sub>2</sub>+.....+P<sub>M</sub>=1

 $=>P_0+P_0\phi+P_0\phi^2+....+P_0\phi^{M}=1$ 

 $=>P_0\sum_{i=0}^M \phi_i=1$ 

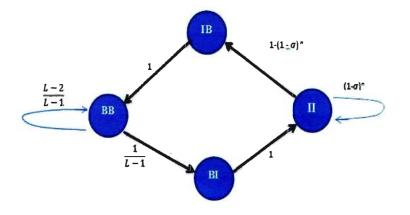
 $=>P_0\frac{1-\phi^{M+1}}{1-\phi}=1$ 

$$=>P_0=\frac{1-\phi}{1-\phi^{M+1}}$$

So,  $P_i = P_0 \phi^i = \frac{(1-\phi)\phi^i}{1-\phi^{M+1}}$ 

re offer plata della con ple offer loss briorra me of the sol

#### Channel state model:



Here we've to use a tiny Markov chain to derive the other relationship regarding  $\sigma \& \emptyset$ . While operating in CAP, the channel should be idle for two successive time slots before a node starts transmission. In a Markov model the channel state is modeled in terms of the states represented on an adjacent slot-pair basis rather than on a per slot basis to cope with the state-wise memory less property.

The probability is  $1-(1-\sigma)^n$  to become a channel busy (IB)after leaving the state of successive idle-slots pair(II); as one or more nodes conduct carrier sensing, the probability of a channel to remain in idle state (II) is  $(1-\sigma)^n$ . Let the frame length be at least 3 (i.e.  $\geq 3$ ). The probability to retain busy slot pair state(BB) is  $\frac{L-2}{L-1}$ . The channel takes a transition to state BI with the probability  $\frac{1}{L-1}$ .

Now the relations among the stationary channel state probabilities are:

$$P_{BB} = P_{IB} + P_{BB} \frac{L-2}{L-1}, P_{IB} = P_{II} (1 - (1 - \sigma^{n}))$$
$$P_{II} = P_{BI} + P_{II} (1 - \sigma)^{n}, P_{BI} = P_{BB} \frac{1}{L-1}$$

And ,  $P_{BB}+P_{1B}+P_{BI}+P_{II}=1$ 

.....(9)

Solving the above equations gives,

$$P_{BB} = \frac{(L-1)\tau}{1+\tau(1+L)}, P_{II} = \frac{1}{1+\tau(1+L)}$$

$$P_{B} = P_{B} = \frac{\tau}{1 + \tau(1 + L)}$$

Here,  $\tau = (1 - (1 - \sigma)^n)$ ....(10)

During a sensing attempt, a node uses 1 slot with certainty & 1 more slot when the channel stays in II or IB states,

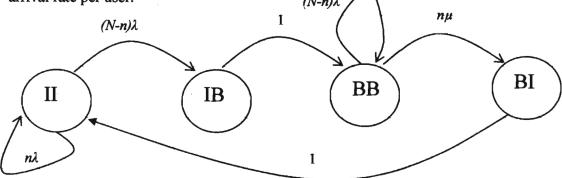
 $\overline{n_{\sigma}} = 1 + (P_{||} + P_{||B}) = \frac{2 + \tau(2 + L)}{1 + \tau(1 + L)}$ .....(11)

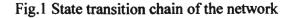
When channel is in II state, successful carrier sensing is possible. The sensing probability is

 $\phi = 1 - P_{\rm H} - \frac{\tau(1+L)}{1+\tau(1+L)}$  (12)

## Proposed model

Let the number of user or nodes is N and the number of channel is n in the network. We can represent the traffic of the network using Engset traffic model like fig. 1 considering  $\lambda$  is the arrival rate per user.





Applying node equations,

 $P_{II}(N-n)\lambda + 0.P_{IB} + 0.P_{BB} - P_{BI} = 0$  $P_{II}.0 + P_{IB} - n\mu.P_{BB} - 0.P_{BI} = 0$  $P_{II}.0 + 0.P_{IB} - n\mu.P_{BB} + P_{BI} = 0$  $P_{II} + P_{IB} + P_{BB} + P_{BI} = 1$ 

Solving above equation the probability states can be evaluated as:

$$P := \begin{bmatrix} (N - n) \cdot \lambda \cdot \begin{bmatrix} 1 - (1 - \sigma)^{N} \end{bmatrix} & 0 & 0 & -1 \\ 0 & 1 & \frac{-n \cdot \mu}{L - 1} & 0 \\ 0 & 0 & \frac{-n \cdot \mu}{L - 1} & 1 \\ 1 & 1 & 1 & 1 \end{bmatrix}^{-1} \begin{pmatrix} 0 \\ 0 \\ 0 \\ 1 \end{pmatrix}$$

Chapter-3

# RESULTS

## **MAC Performance Metrices**

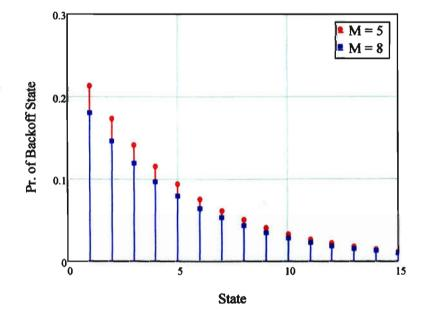


Fig 1. Pr. OfBackoff State.

Fig 1. Shows the probability state of backoff algorithm for M=5 and M=8. This backoff states follow the Exponential Probability Density Function.

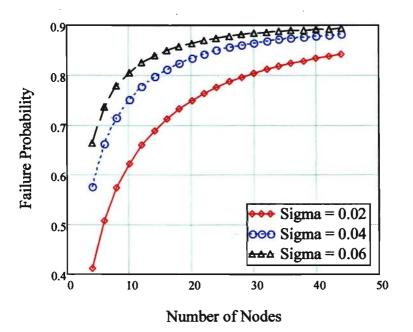


Fig 2. Failure Probability

Fig 2.Shows the profile of Failure Probability against the no. of nodes taking  $\sigma$  as a parameter, where  $\sigma$  stands for sensing probability of a node. Failure Probability increases with the increase in both the no. of nodes and  $\sigma$ .We consider L=8, M=5.

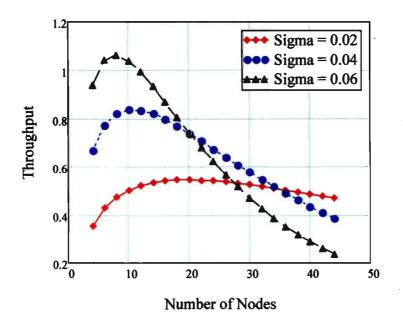


Fig 3. Throughput

Fig 3. Shows the variation of throughput against the no. of nodes taking  $\sigma$  as a parameter. The throughput initially increases and reaches at the peak, the decreases exponentially. From this fig we can say, the network operates most effectively with an optimum no. of users.

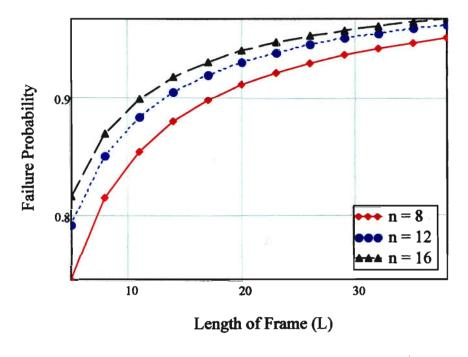


Fig 4. Failure Probability

Fig 4. Shows the failure probability against the length of frame (L). Here this probability increases with the increase in both the no. of nodes and length of frame.

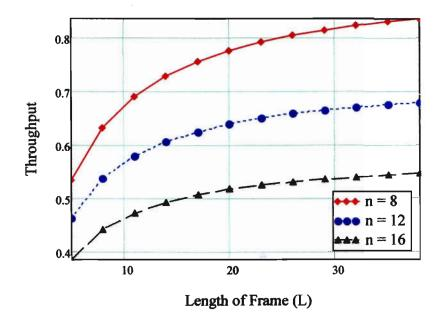


Fig 5. Throughput

Fig 5.Shows the variation of throughput against the length of frame taking no. of nodes as a parameter.Here, the throughput increases with the increase in the length of frame but decreases with the increase in the no. of nodes.

## **Our contribution**

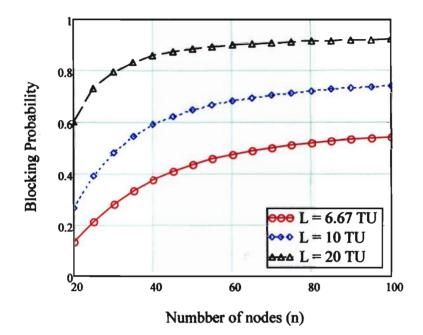


Fig 6. Variation of blocking probability against the number of nodes

In Fig 6.Taking the following traffic parameters,  $\sigma := 0.02 \text{ N} := 20,25...10(\lambda) := 0.02 \text{ packets/sec/user}$ n := 12the blocking probability  $P_{BB}$  is plotted against the number of node N taking the length of frame L as a parameter. The blocking probability increases with increase in both N and L.

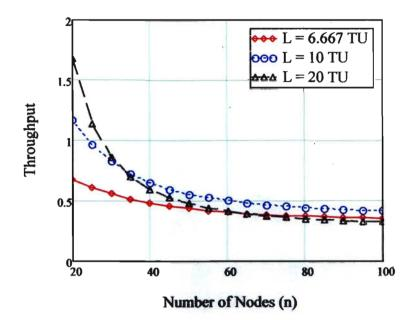


Fig 7. Variation of throughput against the number of nodes

The variation of throughput against the number of node is shown in fig 7. The throughput decreases with increase in L and N.

The throughput of the network is expressed as,  $\overline{X} = (1 - B)\frac{\lambda}{\mu}\overline{N}$ ; where  $\overline{N}$  is the average number of users in the network.

$$C(\mathbf{x}, \mathbf{y}) := \frac{\mathbf{x}!}{\mathbf{y}! \cdot (\mathbf{x} - \mathbf{y})!}$$
$$N_bar := \sum_{\mathbf{x}=0}^n \left[ \mathbf{x} \frac{C(N, \mathbf{x}) \cdot \left(\frac{\lambda}{\mu}\right)^{\mathbf{x}}}{\sum_{i=0}^n \left[C(N, i) \cdot \left(\frac{\lambda}{\mu}\right)^{\overline{i}}\right]} \right]$$

Chapter-4

# CONCLUSION

In this project work we have performed the study of performance of analysis on IEEE 802.15 (MAC) considering probability of failure, mean service time and throughput. The entire work can be extended for 4g network like WiMax advance using that markov chain of channel allocation of bandwidth reservation.

energeline i te Tarojel Karin Karin

÷

### References

1.KaziAshrafuzzaman and Kyung Sup Kwak, Member, IEEE, IEEE COMMUNICATIONS LETTER, VOL,15 NO 9, SEPTEMBER 2011.

2. Zhuo Lu, Student Member, IEEE, Wenye Wang, Senior Member, IEEE, and Cliff Wang, Senior Member, IEEEIEEE TRANSACTIONS ON MOBILE COMPUTING, VOL. 11, NO. 8, AUGUST 2012

3. Hindawi Publishing Corporation EURASIP Journal onWireless Communications and Networking Volume 2010, Article ID 697535, 11 pages doi:10.1155/2010/697535

4. G. Bianchi, "Performance analysis of the IEEE 802.11 distributed coordination function," *IEEE J. Sel. Areas Commun.*, vol. 18, no. 3, pp. 535–547, Mar. 2000.

5. Min Young Chung, *Member, IEEE*, Myoung-Hee Jung, Tae-Jin Lee, *Member, IEEE*, and Yutae Lee, IEEE JOURNAL ON SELECTED AREAS IN COMMUNICATIONS, VOL. 24, NO. 7, JULY 2006

6.Jianping Zhu, Zhengsu Tao \* and ChunfengLv, Sensors 2012, 12, 5067-5104; doi:10.3390/s120405067

7. SaeedRashwand, JelenaMi<sup>\*</sup>si<sup>'</sup>c, Senior Member, IEEE, and Vojislav B. Mi<sup>\*</sup>si<sup>'</sup>c, Senior Member, IEEE, IEEE TRANS. ON PARALLEL AND DISTRIBUTED SYSTEMS, VOL. X, NO. Y, 201Z

8. Y. Xaio, X. Shen, and H. Jiang, "Optimal ACK mechanisms of the IEEE 802.15.3 MAC for ultra-wideband systems," *IEEEJournal on Selected Areas in Communications*, vol. 24, no. 4, part 1, pp. 836–842, 2006.

9. H. Harada, et al., "IEEE P802.15 working group for wireless personal area networks (WPANs)," IEEE P802.15 Working Group for Wireless Personal Area Networks (WPANs) DOC: IEEE 802.15-07-0761-05-003c, July 2007.

10. H. Chen, Z. Guo, R. Yao, and Y. Li, "Improved performance with adaptive Dly-ACK for IEEE 802.15.3 WPAN over UWB PHY," *IEICE Transactions on Fundamentals of Electronics, Communications and Computer Sciences*, vol. E88-A, no. 9, pp. 2364–2372, 2005.

11. J. Mi'si'c and V. Mi'si'c. Wireless Personal Area Networks Performance, Interconnections and Security with IEEE 802.15.4. Wiley Publishing, Inc., first edition, 2008.

12. K. S. Kwak, M. A. Ameen, D. Kwak, C. Lee, and H. Lee, "A study on proposed IEEE 802.15 WBAN MAC protocols," in Proc. the 9th international conference on Communications and information technologies, Incheon, Korea, Sep. 2009, pp. 834–840.

13. H. H. Tan and K. Tsai, "Packet output processes of CSMA and CSMA/CD protocols," *IEEE Trans. Commun.*, vol. 44, no. 4, pp. 464–474, Apr. 1996.

14. S. Pollinet al., "Performance analysis of slotted IEEE 802.15.4 medium access layer," Interuniversity Micro-Electronics Center, Belgium, Tech. Rep., Sept. 2005.

15.F. Cali, M. Conti, and E. Gregori, "Dynamic tuning of the IEEE 802.11 protocol to achieve a theoretical throughput limit," *IEEE/ACM Trans. Networking*, vol. 8, no. 6, pp. 785-799, Dec. 2000.

16] M. Heusse, F. Rousseau, G. Berger-Sabbatel, and A. Duda, "Performance anomaly of 802.11b," in *Proc. IEEE INFOCOM*, 2003, pp. 836–843.

17. G. R. Gantieni, Q. Ni, C. Barakat, and T. Turletti, "Performance analysis under finite load and improvements for multirate 802.11," *Computer Communications*, vol. 28, no. 10, pp. 1095–1109, Jun. 2005.

28